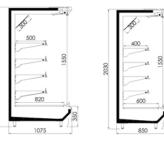




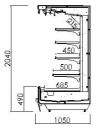
Available in depths of 1,050 and 880mm. Also available with sliding door or opening door.

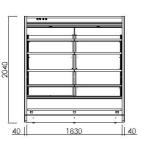


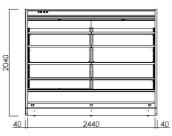


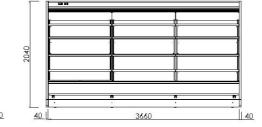


- 06FT 1875mm
  08FT 2500mm
  12FT 3750mm
  D-1075mm/850mm
  H-2030mm








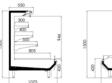



Remote Open Showcase				
Model	SXW-6G/R	SXW-8G/R	SXW-CG/R	
Dimension (L*W*H) mm	1830*1050*2040	2440*1050*2040	3660*1050*2040	
Temperature	G: $(-1 \sim 7^{\circ}C)$ For Vegetables and Fruits R: $(-1 \sim 5^{\circ}C)$ For Fresh Meat and Fresh Fish			
Climate	25℃ 60%RH			
Refrigerant	R404a			
Net Storage Capacity	1340L 1790L 26		2680L	
Input Power	270W	350W	500W	
Voltage/Frequency	230V 50Hz			
Cooling Capacity	G: 2600W@-10°CTe R: 2800W@-10°CTe	G: 3300W@-10°CTe R: 3600W@-10°CTe	G: 5000W@-10℃Te R: 5500W@-10℃Te	
Net weight	250Kg	350Kg	500Kg	

# Semi Multi-deck Open Showcase










- 06FT 1875mm
  08FT 2500mm
  12FT 3750mm
  D- 1075mm/850mm
  H-1350/1500/1700mm

### **Island Type Showcase with Slide Glass**







# Frozen Foods and Ice Cream

	-25 to	-18℃
--	--------	------

Model	HR-5	HR-6	HR-7	HR-8	HR-6D
Dimension (L*W*H) mm	1454*816*900	1864*816*900	2104*816*900	2504*816*900	1864*816*900
Net storage capacity	397L	540L	625L	765L	540L
Input Power	270W	400W	450W	500W	403W

### Plug-in Multideck & Service Counter

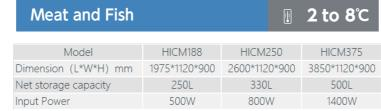




Vegetables a		<b> </b>		
Model	VICT125	VICT188	VICT250	
Dimension (L*W*H) mm	1310*770*1985	1935*770*1985	2560*770*1985	
Net storage capacity	500L	700L	1100L	
Input Power	900W	2050W	2300W	

Micae and Fish		1 Z 10 0 C		
Model	HICC188AT	HICC250AT	HICC375AT	
Dimension (L*W*H) mm	1975*1120*1250	2600*1120*1250	3850*1120*125	
Net storage capacity	250L	330L	500L	
Input Power	600W	660W	900W	







Wicat and Fish		
HICC188CT	HICC250CT	HICC375CT
1955*1130*1210	2580*1130*1210	3830*1130*1210
250L	330L	500L
600W	660W	900W
	1955*1130*1210 250L	1955*1130*1210 2580*1130*1210 250L 330L

# ASECO®



WFF Refrigeration Sales And Service Sdn Bhd

